

Para

Manufacturers of Quality, Service, a Friendly Experience ...and of course, *TABLES*!





Burbank Leg Sap Cherry Size: 42" x 66" | 2 Leaves

Chelsea Leg Brown Maple Size: 36" x 54" | 2 Leaves

Gallery Leg Brown Maple Size: 42" x 66" | 2 Leaves

Grand Island Trestle Brown Maple Size: 42" x 72" | 2 Leaves

Houston Leg Rustic Rough-Sawn Wormy Maple Size: 42" x 66" | 2 Leaves

Houston Trestle Rustic Rough-Sawn Wormy Maple Size: 42" x 72" | 2 Leaves

Houston Bench Rustic Rough-Sawn Wormy Maple Size: 14" x 72" | 2 Leaves

Mueller Trestle QSWO Size: 42" x 72" | 2 Leaves

Sadie Trestle Brown Maple Size: 36" x 54" | 2 Leaves

West Newton Pedestal Brown Maple Size: 48"r | 2 Leaves























Best Sellers (best to least order)



2

Contents

Greenwood Trestle
Hannah Trestle
Harper Bench101
Harper Trestle
Houston Leg
Houston Trestle
Houston Bench103
Houston Cabinet Table58, 104
Kimberly Trestle 60, 104
Laredo Trestle62, 105
Laredo Bench62, 105
Linwood Leg64, 106
Manhattan Leg106
Millbrook Leg66, 107
Mission Leg107
Montana Trestle108
Monterey Leg68, 108
Mueller Trestle109
Sadie Trestle109
Sadie Bench 110
Saguaro Leg 110
Sedona Pedestal111
Silverton Pedestal111
Uvalde Pedestal70, 112
Venice Trestle
Venice Bench113
Ventura Leg
West Newton Pedestal76, 114
West Newton Leg
West Newton Trestle115
West Newton Bench115
Wingate Leg
Xanterra Pedestal

New Items for 2024



Audrey Trestle



Catalina Leg



Ellington Bench



Emma Trestle



Millbrook Leg



Greenwood Trestle



Sadie Bench



Sedona Pedestal



Uvalde Pedestal





Wingate Leg

The following items are discontinued: (please remove from your website!)










Trestle Tables



Leg & Cabinet Tables



Pedestal Tables




Table Shapes



NOTE: Not all shapes are available with all tables. Please refer to the table chart shown with each table individually to determine availability.

Edge Types & Magnet Skirts



• **A**•r γ . **SEE PAGE 84 FOR DETAILS**

LEG

Suggested chair: Alamo from FN Chairs Shown In: FC 42000 Almond / 10 Sheen / Rough Sawn Wormy Maple / 42x66





A. A. M. O SEE PAGES 84-85 FOR DETAILS

WOODSIDE WOODWORKS L

12

Suggested chair: Alamo from FN Chairs Shown In: (Top) FC 42000 Almond / 10 Sheen (Base) Mineral Rough Sawn Wormy Maple / 42x72











TRESTLE

Geolde

Suggested chair: Ramsey from FN Chairs Shown in: Rustic Oak / No Distressed Weathered Burlap / 10 Sheen / 42x72

18



Barnloft

Shown in: (Top) Natural / Barnwood (Base) FC 42000 Almond, Low Sheen / Rustic Oak / 42x72

SEE PAGE 88 FOR DETAILS



TRESTLE



Beedford Hills

b LEG

Suggested chair: Marque from FN Chairs Shown in: FC 15743 Briar / Hard Maple / 42x66





B-C-O-K-Y-N TRESTLE SEE PAGES 89-90 FOR DETAILS

Program

Shown In: Sandstone / Brown Maple / 42 x 72

24



B.U.F.D.A.N.K LEG Sug SEE PAGE 90 FOR DETAILS

Suggested chair: Barlow from FN Chairs Shown In: Sandstone / Brown Maple / 42 x 66





Ceaemer Heile TRESTLE

Suggested chair: Chelsea from FN Chairs Shown in: Almond / 10 Sheen / Brown Maple / 42x72















Suggested chair: Ellen from FN Chairs Shown in: FC 42000 Almond / Brown Maple / 42x66

LEG





Suggested chair: Barrington from FN Chairs Shown In: Natural / 10 Sheen / Rustic PSWO / 36x54





E • M • M • A SEE PAGE 97 FOR DETAILS

TRESTLE

Suggested chair: Minden from FN Chairs Shown In: QSWO / Shadow FC 24427 / 42x54 / 1 Leaf





FA Suggested chair: Hillcrest from FN Chairs Shown In: D22N08963 Sandstone I Rustic Hickory I 42x72 · [•] • S • C TRESTLE SEE PAGE 97 FOR DETAILS WOODSIDE WOOD 40



Gealleerry LEG

Suggested chair: Chandler from FN Chairs Shown in: Bel Air / 10 Sheen / Brown Maple / 42x66







G-r-a-n-d I-S-I-a-n-d SEE PAGE 98 FOR DETAILS

TRESTLE

Suggested chair: Sherwood from FN Chairs Shown in: FC 50241 Charwood / Brown Maple / 42x72






Granite Single PEDESTAL

SEE PAGE 99 FOR DETAILS

Suggested chair: Chelsea from FN Chairs Shown in: Manchester / Hard Maple / 42x48









Hannah TRESTLE

Suggested chair: Kimberly from FN Chairs Shown in: Sap Cherry / FC 24427 Shadow / 42x72







Suggested chair: Ellen from FN Chairs Shown in: Mineral / Oak / 42x72

Pag St





H.O.U.S.t.O.N LEG

Suggested chair: Houston from FN Chairs Shown in: FC42000 Almond / Rough-Sawn Wormy Maple / 42x66





HOUSTON TRESTLE

.

Suggested chair: Houston from FN Chairs Shown in: FC 50240 Carbon / 10 Sheen Rough Sawn Wormy Maple / 42x72

¢

B

Contractor Contractor

6 6

and the second second



56



H.O.U.S.T.O.N CABINET

dell-P

VOODSIDE

58


C

19469444444

 Suggested chair: Houston from FN Chairs Shown in: FC42000 Almond / 10 sheen / Rough Sawn Wormy Maple / 48x60 / 2 Leaves

*







_•a•r•e•o • SEE PAGE 105 FOR DETAILS

in an in the

SIDE WOOD

62

TRESTLE

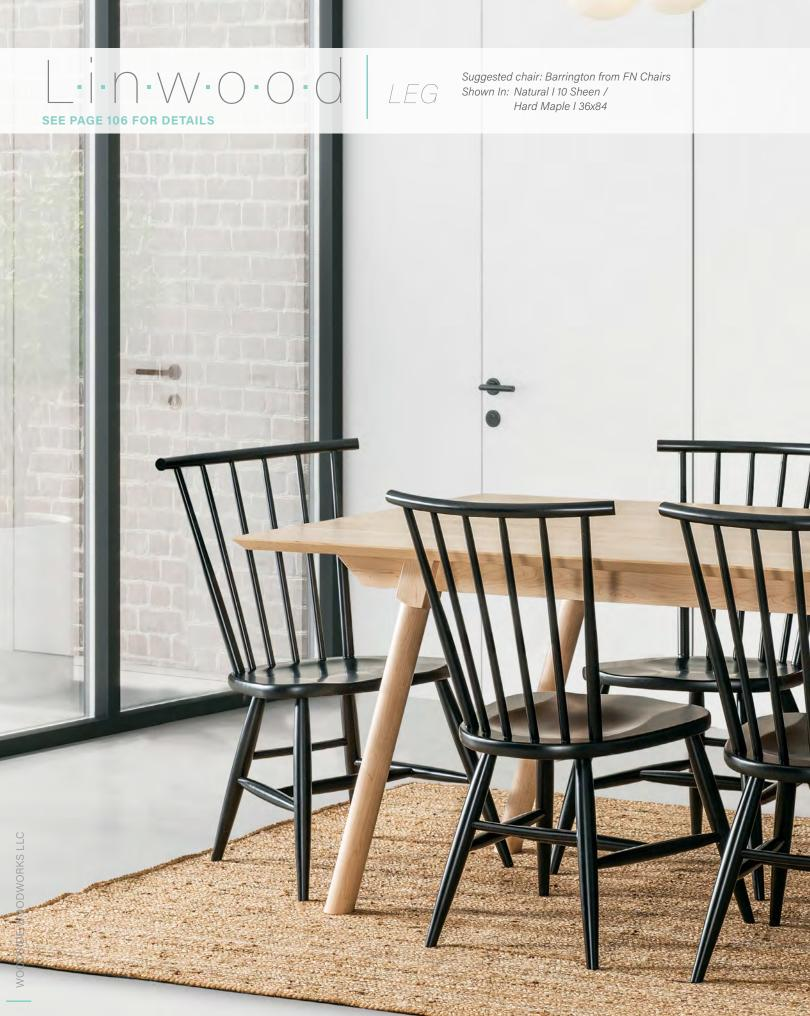
Suggested chair: Alana from FN Chairs Shown in: FC42000 Almond, 10 sheen / Rough-Sawn Wormy Maple / 42x84

MARTIN MARTING

337 3

14







M.I.I.b.r.o.o.k LEG

SEE PAGE 107 FOR DETAILS

Suggested chair: Barlow & Bristow from FN Chairs Shown In: Sap Cherry / American Antique FC 48024 / 42x84 / 1 Leaf

SINGLE LINE OF



M.O.N.T.C.Y LEG

Suggested chair: Sophia from FN Chairs Shown In: Sap Cherry / FC 42633 Manchester / 42x66





SEE PAGE 112 FOR DETAILS

Suggested chair: Winnfield from FN Chairs Shown In: Sap Cherry / FC 24427 Shadow / 48"r

PEDESTAL



 $e \cdot n \cdot | \cdot c \cdot e$ ÷

Suggested chair: Alana & Lahoma from FN Chairs Shown in: Earthtone / Rustic Cherry / 42x72



TRESTLE



V-e-n-t-u-r-a LEG

Suggested chair: Tara from FN Chairs Shown In: Brown Maple / FC 48024 American Antique / 36x72 / Solid Top 10





West Newton SEE PAGE 114 FOR DETAILS

76

PEDESTAL

Suggested chair: Marque from FN Chairs Shown in: FC 15743 Briar / Brown Maple / 54r



 $\backslash / / \cdot$]. . SEE PAGE 114 FOR DETAILS

Suggested chair: Hawthorn from FN Chairs Shown in: FC 15743 Briar / Hard Maple / 42x66

WOODSIDE WOODWORKS LLC

Lauren gehieren gehie



SEE PAGE 116 FOR DETAILS

Suggested chair: Wingate from FN Chairs Shown In: Brown Maple / FC 107 Harvest / 42x66





X.a.n.t.e.r.r.a PEDESTAL SEE PAGE 116 FOR DETAILS

Suggested chair: Alana & Evergreen from FN Chairs Shown in: FC 42000 Almond / 10 Sheen / Rustic Walnut / 42x72





A-l-a-m-o LEG



- 1" rough sawn rectangle top with mission edge
- Solid top grain is side-to-side
- Non-geared wood slide
- 3" skirt 26" from floor to skirt
- 3" square legs
- 3 or more leaves will have 5th leg
- Leaves 12" wide

- 42" and 48" wide self stores 4 leaves (2 with skirts, 2 without skirts)
- Self store standard Suggested chair: Alamo from FN Chairs
- Shown In: FC 42000 Almond / 10 Sheen / Rough Sawn Wormy Maple / 42x66

					N.	15.	
	BLE	L LEINE		ERIT	18911) 359 H	JS: JOHI	
SIESHALL	UP 10	SP 10	1801	2,80	35	1.H	
-							
42x60	Х	X			Х		
42x66	Х	Х			Х		
42x72	Х	X			X		
48x60	X	X	-	-	X	-	
48x66	X	X	-	-	X	-	
48x72	X	X	L		X	L	
SH/	APE			ED	GE		
Recta (stan	angle dard)				sion		
	,		Pa	rtial T	humb	nail	
Rou	Ind				dove		
					erfall		
Во	at		Bevel				
Bow	End		B	ottom		ier	
Burk	ank				ive		
				Inve	rted		
Bo	w / und				essed	ł	
					essed sed	1	
	und					1	

42x60

42x66

42x72

48x60

48x66 48x72 Х Х

Х Х

Х Х

Х Х

Х Х

Х Х

Rectangle (standard)

Burbank

Х

Х

Х

Х

Х

Х

Mission

Distressed

Eased





Rough-Sawn Wormy Maple Size: 42" x 72" | 2 Leaves



- 1" rough sawn rectangle top with mission edge
- Solid top grain is side-to-side
- Wooden geared equalizer slides 2 1/2" skirt – 26 1/2" from floor to bottom of skirt
- 42" wide self stores 2 leaves with skirt and 2 without skirts
- 48" wide self stores 4 leaves without skirts
- 60" long cannot self store with skirts Leaves 12" wide
- Suggested chair: Alamo from FN Chairs
- Shown In: (Top) FC 42000 Almond / 10 Sheen
 - (Base) Mineral Rough Sawn Wormy Maple / 42x72



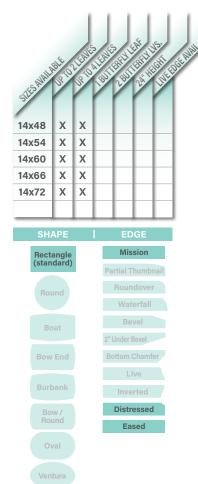
Alamo Bench



- 1" top with mission edge
- Expandable benches have center leg
- 2 or more leaves have storage case
- Bench height 18"

Bench width 14" Shown In: (Top) FC 42000 Almond / 10 Sheen

- (Base) Mineral
 - Rough Sawn Wormy Maple / 14x54

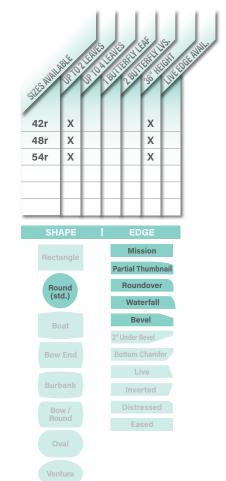


A. p. i. n. e | pedestal



- 1" round top w/partial thumbnail edge
- Skirt height 26 1/2"
- Wooden geared equalizer slides
- Leaves 12" wide
- Levelers in basee

 Widest point of center column in base is 8"
 Footprint diameter is 34 1/4"
 Shown In: (Base) Onyx / (Top) Carbon Brown Maple / 42"r / 2 Leaves



A.r.C.a.d.i.a LEG



- 1" rectangle top with 2" under bevel edge
- Solid top grain is side-to-side
- Non-geared wood slide
- Skirt height 26 1/2"
- Skirt 2 1/2" wide
- Skirt 21/2 wide

- 36" wide and 42" wide self-store
- (1 with skirt and 1 without skirt)3 or more leaves will have a center leg
- Suggested chair: Marque from FN Chairs Shown in: Briar / Brown Maple / 36x60

		ANIF.			ill'	15:	DGENIN
SIESHALL	BLE	L'HE ID			301		ALGE!
TES MIL	01	<u>D</u> R	100	2.00	30		1
SI				r		r	
36x54	х	х			х		
36x60	Х	Х			Х		
36x66	X	X	_		X		
36x72 42x54	X X	X X	-	-	X X	-	-
42x54	x	x	-	-	Ŷ	-	1
42x66	X	X			X		1
42x72	Х	Х			Х		1
SH/			1	ED	GE		
307	AFE						
Recta (stan					sion		
			Pa	rtial T	humb	nail	
Rou	Ind			Roun	dove	r	
				Wat	erfall		
Bo	ot			Be	vel		
Во			2"	Under I	Bevel		
Bow	End		В	ottom	Chamf	er	
				Li	ve		
Burb	ank			Inve	rted		
			17	Distr	essec		
Rou				Ea	sed		
Ov	al						



Baile y <i>tres</i>	TLE	SUSAMUAS	i datali	
			XX	
			X X X X	
			x x	
Providence Contraction			X X	
			x x	
		SHAP		EDGE
				Mission
		Rectan (standa	gle ird)	Partial Thumbnail
				Roundover
		Round	d	Waterfall
		Deat		Bevel
		Boat		2" Under Bevel
		Bow E	nd	Bottom Chamfer
				Live
		Burbar	nk	Inverted
I" rectangular shaped top with eased edge	NOT available in 60" length	Bow	(Distressed
 66", & 72" solid top grain is side-to-side 8.4" solid top grain is log should be a side to side to solid top grain is log should be a side to solid top grain is log solid top grain is log	■ 42" wide – self-stores 4 leaves	Round	d	Eased
84" solid top grain is lengthwiseSkirt height 26"	(2 with skirts and 2 without skirts)48" wide – self-stores 4 leaves (all without skirts)	Oval		
Skirt 3" wide	Shown in: Earthtone / 10 Sheen / Brown Maple / 42x72			
Wooden geared equalizer slides		Ventur	ra	
B-a-i-l-e-y BENG	CH	14x72		

SHAPE

Rectangle (standard)

Boat

Bow End

Burbank

Bow / Round

Oval

Mission

Roundover

2" Under Bevel

Bottom Chamfer

Eased

Waterfall Bevel

■ 1" top with eased edge


■ 1 or more leaves will have center leg assembly

2 or more leaves will have storage case

Bench height 18"

Shown in: Earthtone / 10 Sheen / Brown Maple / 14x72

Barnloft TRESTLE



- 1 5/8" reclaimed barnwood top with Mission edge
- Grain runs length of table
- Available in solid top only
- Hand hewn and distressed beam and feet in base
- Unique metal base

- Suggested chair: Alana from FN Chairs Shown in: (Top) Natural / Barnwood (Base) FC 42000 Almond, Low Sheen /
 - Rustic Oak / 42x72

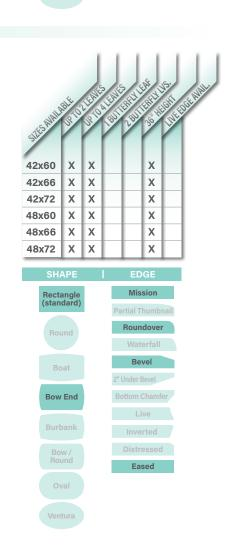
B-e-a-V-e-r-t-O-n LEG

Shown w/optional 1" top with

build up edge







Х Х х Х

Х Х

Х х

Х Х

Х Х

Mission

Roundover

Distressed

Eased

- I" rectangle top with mission edge Solid top grain is side-to-side
- Leaves 12" wide
- 2 1/2" skirt 26 1/2" from floor to bottom of skirt
- 30" high
 - Tables with 3 or more leaves will have a 5th leg

Bedford Hills LEG



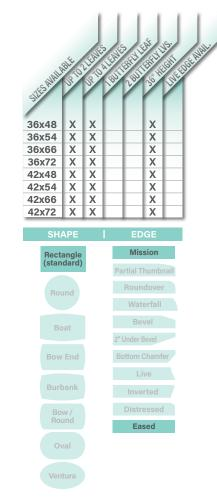
- 1" rectangle top with eased edge
- Solid top grain is side-to-side
- Legs slightly tapered
- 3 or more leaves will have a center leg
- 36" wide can self store 1 with skirt and 1 without skirt
- Non geared wood slide
- 42" wide can self store 2 with skirt and 2 without skirt
- Skirt height 26 1/2"

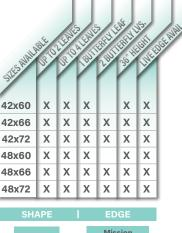
Suggested chair: Marque from FN Chairs Shown in: FC 15743 Briar / Hard Maple / 42x66

B-r-o-o-k-l-y-n | TRESTLE



- 1" bow end top w/partial thumbnail edge
- Solid top grain is side-to-side
- Wooden geared equalizer slides
- Skirt Height 26 1/2"
- Levelers in base
- 42" wide stores 2 leaves with skirts and 2 without skirts
- 48" wide stores 4 leaves without skirts
 60" will only self store without skirts
- Leaves 12" wide
- Shown In: Sandstone / Brown Maple / 42 x 72







B-r-o-o-k-l-y-n Bench



- 1" top with partial thumbnail edge
- 1 or more leaves will have center leg
- 2 or more leaves will have storage case
- Bench height 18"
- Shown In: Sandstone / Brown Maple / 14 x 72

Burbank



Sap Cherry Size: 42" x 66" | 2 Leaves

1" burbank top with bottom chamfer edge

Solid top grain is side-to-side

Skirt height at ends 25 1/2"

■ 36"w will not self store

Skirt height at center 26 1/2"

Standard self store where possible



42"w – self stores 2 leaves

Shown In: FC 107 Harvest / 10 sheen /

Sap Cherry / 42 x 66

(1 with skirt, 1 without)

Leaves 12" wide

14x54

14x60 14x66

14x72

Х Х х Х

Х Х

Х х


Rectangle (standard)

Bow End

Mission

Partial Thumbna Roundover Waterfall

Eased



WOODSIDE WOODWORKS LLC

C-a-m-b-r-i-a | TRESTLE

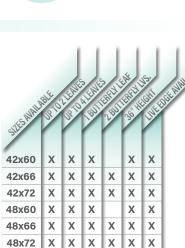


- 1" boat shaped top with waterfall edge
- Solid top grain is side-to-side
- Levelers in base
- Wooden geared equalizer slides
- 42" wide stores 4 leaves
 (2 with skirts and 2 without skirts)
- 48" wide stores 4 leaves without skirts
- 60" will self store 4 leaves without skirts
- Skirt height 26 1/2"
- Suggested chair: Cambria from Artisan Chairs Shown in: (Top) Golden Walnut (Base) Onyx / 42x72

Camp Hill TRESTLE



- 1" bow / round top with partial thumbnail edge
- Solid top grain is side-to-side
- Wooden geared equalizer slides
- Skirt height 26 1/2"
- Leaves 12" wide
- 42" wide self-stores 4 leaves
 (2 with skirts and 2 without skirts)
- 48" wide self-stores 4 leaves (all without skirts)
- 60" long self-stores 4 leaves (all without skirts)
- Suggested chair: Chelsea from FN Chairs Shown in: Almond / 10 Sheen / Brown Maple / 42x72



42x60

42x66 42x72

48x60

48x66

48x72

X X X

Х

x x x x x x

X X X

x x x x x x

x x x x x x

Rectangle

Boat (standard)

Bow End

Х

x x

XX

Х

x x

Mission

Partial Thumbnai Roundover Waterfall

Х



C-a-t-a-l-i-n-a | LEG






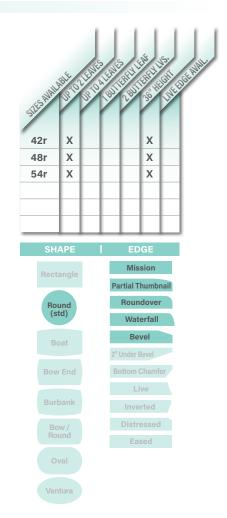
- 1" rectangle top with mission edge
- 54", 60", 66", & 72" solid top grain is side-to-side
- 84" solid top grain is lengthwise
- Non-geared wood slide
- 3" skirt-26" from floor to bottom of skirt
- 54" table has 46" between the legs 60" has 52"
 66" has 58" 72" has 64" 84" has 70"
- 36" wide self stores 1 leaf with skirt and 1 without skirt
- 42" wide self stores 2 leaves with skirts and 2 without skirt
- Tables with 3 or more leaves will have a center leg
- Leaves 12" wide
- Suggested chair: Massey from FN Chairs Shown in: PSWO / Shadow FC 24427 / 42x66

Shown in: Almond / 10 Sheen / Brown Maple / 42r









Unable to self-store

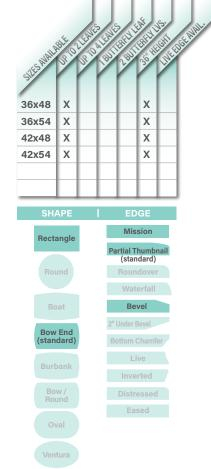




Brown Maple Size: 36" x 54" | 2 Leaves



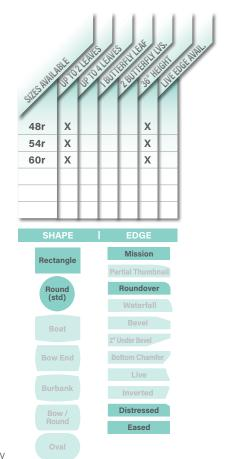
- 1" bow end top with partial thumbnail edge
- Solid top grain is side-to-side
- Non-geared wood slide
- 36" wide self stores
- (1 with skirt and 1 without)
- 42" wide self stores 2 with skirts
- Skirt height 26 1/2
- 42x48 is unable to self store
- Suggested chair: Eco from FN Chairs Shown In: 36x54 (Top) Almond / Brown Maple
 - (Base) Onyx / Brown Maple



D.e.n.v.e.r *pedestal*



- 1 3/4" round rough sawn top with distressed edge
- 🛯 30" high
- 2 1/2" skirt 25 3/4" from floor to skirt
- Leaves 12" wide (unable to self store)
- Wooden geared equalizer slides
- Levelers in base
- Available in rustic, Rough-Sawn, wormy maple only
- Suggested chair: Denver from FN Chairs
- Shown in: Tavern / Rough-Sawn Wormy Maple / 54r



E-l-k-h-o-r-n | TRESTLE



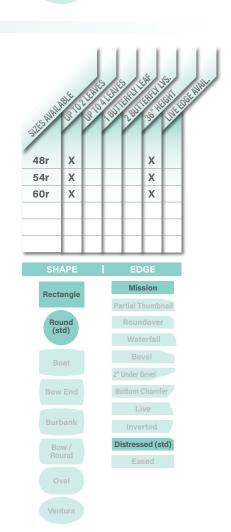
- 1 3/4" Rectangle Top with a Distressed Edge
- 60", 66", & 72" solid top grain is side-to-side
- 84" solid top grain is lengthwise
- 2 1/2" Skirt-25 3/4" from floor to bottom of skirt
- Leaves 12" wide
- 42" wide will self store 2 leaves with skirts
- 48" wide and 60" long can only self store 2 leaves without skirts
- Wooden geared equalizer slides
- 🔳 30" High
- 60" long table has 30 1/4" between trestle bases 66" & 72" have 54 1/4"
- Levelers in base
- Available in rustic rough-sawn wormy maple only Suggested chair: Columbus from Artisan Chair Shown In: FC50240 Carbon I Rough Sawn Wormy Maple I 42x84

E-l-k-h-o-r-n | pedestal

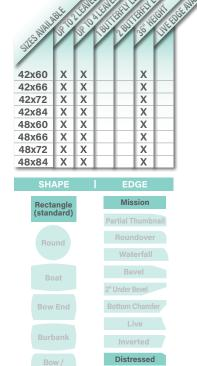


- 1 3/4" round top w/distressed edge30" high
- 30" high
- 2 1/2" skirt-25 3/4" from floor to skirt
- Leaves 12" wide (unable to self-store)
- Wooden geared equalizer slides
- Levelers in base

- Available in rustic Rough-Sawn wormy maple only
- Suggested chair: Columbus from Artisan Shown In: 48r / Carbon 10 sheen Rough-Sawn Wormy Maple



WOODSIDE WOODWORKS LLC



E-I-I-e-n | LEG



- 1" bow-end top with bottom waterfall edge
- Solid top grain is side-to-side
- 4" radius corners
- Skirt height 26 1/4"
- 2 3/4" wide skirt
- Standard self store where possible
- 42" self stores 4 leaves
 (2 with skirts and 2 without skirts)
- Non-geared wood slide
- 36" wide will self store 2 leaves (1 with skirt and 1 without skirt)
 Suggested chair: Ellen from FN Chairs
- Shown in: Dark Knight / Maple / 42x66

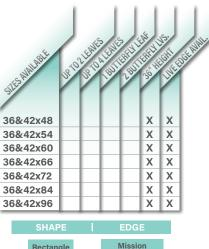





- 11/4" Thick Rectangle Shape Top with Simulated Live Edge
- Grain runs lengthwise
- 2 1/2" skirt 26 1/4" from floor to bottom of skirt
- ONLY AVAILABLE AS SOLID TOP30" High

Suggested chair: Barrington from FN Chairs Shown In: Natural I 10 Sheen / Rustic PSWO I 36x54

		ANIE .				5.	E.	
SIESHAL	BLE	Little			En H	ICH I	ostal	
TESHI	<u>OK</u>	<u>Dr</u>	100	2.00	30	1111	1	
SI	r			r		r		
36x54	х	х			x			
36x60	Х	Х			Х			
36x66	X	X	_		X			
36x72	X	X	-	-	X X	-		
42x54 42x60	X X	X X	-	-	X	-		
42x66	x	x	-	-	x	-		
42x72	X	X			X			
		-				-		
SH	APE				GE			
Recta	angle			Mis	sion			
			Pa					
	und							
			Bttm. Waterfall					
Bo	oat		Bevel					
	, arc		2"		Bevel			
Bow (stan	End dard)		В	ottom	Chamf	er		
-								
				Li	ive			
Burt	bank				ive rted			
Во	oank w /			Inve				
Во	bank			Inve Distr	rted			
Bo Rot	oank w /			Inve Distr	erted			
Bo Rot	oank w / und			Inve Distr	erted			





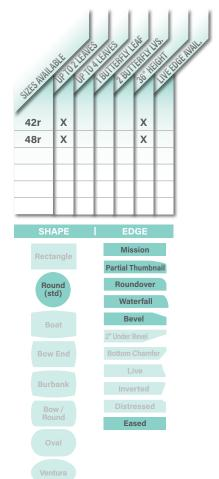


E-I-I-I-S | PEDESTAL



- 1" round top with partial thumbnail edge
- Wooden geared equalizer slides
- Base 28" wide
- Levelers in base
- Skirt height 26 1/2"

Note: Quartersawn white oak table has white oak base Shown in: (Top) Michaels Cherry (Base) Onyx with Rub Through / 48r



96



36" wide - self stores 1 leaf with skirt and 1 without skirt

F.r.I.S.C.O TRESTLE



- 1" Bow End Top with Bevel Edge
- Solid top grain is side-to-side
- 2 1/2" skirt 26 1/2" from floor to bottom of skirt
- Leaves 12" wide
- 42" wide stores 2 leaves with skirts and 2 without skirts
- 48" wide stores 4 leaves without skirts
- 60" long will only self store without skirts
- Wooden geared equalizer slides
- 30" High
- 60" long table has 30 1/2" between trestle ends - 66" & 72" has 42 1/2"
- Levelers in base

Suggested chair: Hillcrest from FN Chairs Shown In: D22N08963 Sandstone I

Rustic Hickory I 42x72

42x60 Х Х Х Х Х 42x66 Х х х х Х Х 42x72 Х Х Х Х Х Х Х Х Х 48x60 Х х Х Х Х 48x66 Х Х Х 48x72 Х Х Х Х Х Х Mission Rectangle Partial Thumbna







Brown Maple Size: 42" x 66" | 2 Leaves





- 1" boat shape top with partial thumbnail edge
- Solid top grain is side-to-side
- Tables with 3 or more leaves get a 5th leg
- Non-geared wood slides
- 42" & 48" wide will self store 2 leaves with skirts and 2 leaves without skirts
- 2-way curved shaker legs
- Skirt height 26 1/2"
- Suggested chair: Chandler from FN Chairs
- Shown in: Bel Air / 10 Sheen /
 - Brown Maple / 42x66

Grand Island Trestle



Brown Maple Size: 42" x 72" | 2 Leaves





42x60

42x66 42x72

48x60

48x66

48x72

Х Х

Х Х

Х Х

Х х

Х

Х Х

Х

Х

Х

Х

Х

Х

Х





- 42" wide stores 2 leaves with skirt and 2 without skirt
- 48" wide stores 4 leaves without skirt
- (Base) Black with Michaels Rub Thru / Brown Maple / 42x72

Edges / QSWO

Grand Island BENCH



- 1" top with partial thumbnail edge
- Expandable benches have center legs
- 2 or more leaves have storage case Shown as solid top – available
- as expandable
- Bench height 18"

Bench width 14"

- Shown in: (Top) Michaels Cherry with Burnished Edges / QSWO
 - (Base) Black with Michaels Rub Thru / Brown Maple / 14x72

Granite Single | PEDESTAL



- 1" bow / round top with partial thumbnail edge
- Solid top grain is side-to-side
- Wooden geared equalizer slides
- Leaves 12" wide
- Skirt height 26 1/2"
- Levelers in base
- 48" x 48" and 42" x 48" will not self store
- 48" x 54" will self store 1 leaf with skirt and 1 leaf without skirt
- 42" x 54", 42" x 60", and 48" x 60" self store 2 leaves with skirt

Suggested chair: Chelsea from FN Chairs Shown in: Manchester / Hard Maple / 42x48

					chi	15.	
SIESHME	UP TO	UP TO	A LEAN	2 BUI			DE!
SIL				r	r	r	
14x54	Х	Х					
14x60	Х	Х					
14x66	Х	X	-				
14x72	Х	Х	-	-	-	-	
		-	-	-	-	-	
	_	L	L	L	<u> </u>	<u> </u>	
SH/	APE		l –	ED	GE		
Rectangle (standard)				Mis	sion		
	(standard)				humb		
Rou	Ind				dove	r	
					erfall		
Bo	at		2"	Be Under			
	Bow End					ier	
2011							
Burb	ank			Inve	erted		
				Distr	essec	1	
Rou				Ea	sed		
Ov	al						
Vent	tura						

SIESHIN	JPT0	UPTO	autente IBUT	2 BUI	ANF HEREIT	AS. LIVE	JSE MAL
42x48	Х				X		
42x54	Х				Х		
42x60	Х				Х		
48x48	Х				Х		
48x54	Х				Х		
48x60	Х				Х		
					-	-	
SH/	APE			ED	GE		
Recta	anale			Mis	sion		
need			Pa	rtial T	humb	nail	
Rou	und			Roun	dove	r	
not				Wat	erfall		

Boat

Bow / ound (std)

WOODSIDE WOODWORKS LLC

Granite | double pedestal



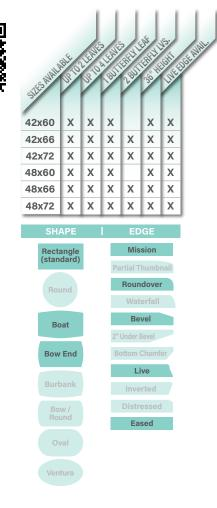
- 1" bow/round top with partial thumbnail edge
- Solid top grain is side-to-side
- Wooden geared equalizer slides
- Leaves 12" wide
- 48" & 60" long self store up to 4 leaves without skirts
- 42" wide self stores 2 leaves w/skirts and 2 leaves without skirts
- Skirt height 26 1/2
- Suggested chair: Kimberly and Chelsea from FN Chairs Shown in: Manchester / Hard Maple / 42x72

G.r.e.e.n.w.o.o.d | TRESTLE NEW for 2024 I" rectangle top with mission edge 60" long will only self store leaves

- Solid top grain is side-to-side
- Wooden geared equalizer slides
- 42" wide stores 2 leaves with skirt and 2 without skirt
- without skirts
- 48" wide stores 4 leaves without skirt
- Skirt height 26 1/2"

Suggested chair: Williamsburg from FN Chairs Shown in: Carbon / Oak / 42x72

SIL											
/											
42x	60	Х	Х			Х					
42x	66	Х	Х		X						
42x	72	Х	Х		X						
48x	60	Х	Х		X						
48x	66	Х	Х		X						
48x	72	Х	Х			Х					
_	011	APE		1		GE	_				
	SH/	APE									
	Recta	angle			Mis	sion					
				Pa	rtial T	humb	nail				
	Rou	ind		Roundover							
					Waterfall						
	Boat				Bevel						
	DU			2"	2" Under Bevel						
	Bow	End		В	Bottom Chamfer						
					Live						
	Burk	bank			Inverted						
	De	w /			Distr						
F		w/ d (std)				sed					
					In Cl	000					



Hannah Trestle



X X X

x x x

x x x x x

X X X

Х

X X X X X

Rectangle

Boat

Bow End

хх

Х

хх

Х

X X

Mission

Partial Thumbna Roundover Waterfall Bevel

Bottom Chamfer

Inverted

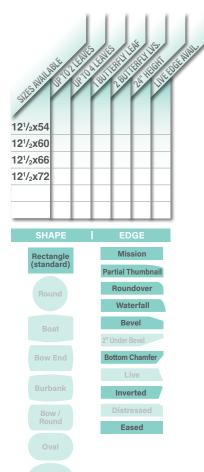


- 1" bow end top with waterfall edge
- Solid top grain is side-to-side
- Wooden geared equalizer slides
- Skirt height 26 1/2"
- Leaves 12" wide

- 42"w stores 2 leaves with skirt, 2 without skirt
- 48"w stores 4 leaves without skirt
- 60" long will only self store leaves without skirts Suggested chair: Alana from FN Chairs Shown in: Charwood / Brown Maple / 42x72
- ,


Bench width 12 1/2"





Harper *trestle*





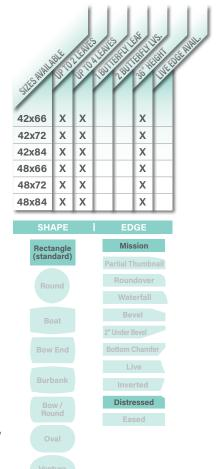




- 1" rectangle top with beveled edge
- Solid top grain is side-to-side
- Wooden geared equalizer slides
- 42" wide stores 2 leaves with skirt and 2 without skirt
- 36" wide stores 1 leaf with skirt & 1 leaf without skirt
- 60" long will only self store leaves without skirts
- Levelers in base
- Shown with butterfly leaf option (removable leaves standard)
- Skirt height 26 1/2"
- Note: Base will not come apart to ship. Suggested chair: Lahoma or Hawthorn from FN Chairs
- Shown in: Dark Knight / Hard Maple / 42x72



- 60", 66" & 72" solid top grain is side-to-side
- 84" solid top grain is lengthwise
- 30" high
- 3" skirt 25 1/4" from floor to bottom of skirt (NOTE: Houston arm chair will not fit under skirt)
- 4" square leg w/distressed edges
- Leaves 12" wide
- Will self-store 2 leaves only with or without skirts
- Available in rustic Rough-Sawn wormy maple only
- Suggested chair: Houston from FN Chairs Shown in: FC42000 Almond / Rough-Sawn
 - Wormy Maple / 42x60 / Solid Top



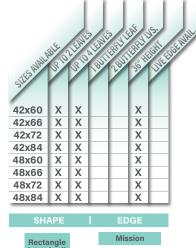
102

Houston TRESTLE



Rustic Rough-Sawn Wormy Maple Size: 42" x 72" | 2 Leaves







- 1 3/4" rough sawn rectangle top with distressed edge
- 60", 66" & 72" solid top grain is side-to-side
- 84" solid top grain is lengthwise
- 2 1/2" skirt 25 3/4" from floor to bottom of skirt
- Leaves 12" wide
- 42" wide will self store only 2 leaves w/skirts
- 48" wide x 60" long can only self store 2 leaves without skirts
- Wooden geared equalizer slides
- Available in rustic Rough-Sawn wormy maple only Suggested chair: Houston from FN Chairs Shown in: FC42000 Almond / Rough-Sawn

Wormy Maple / 42x72

8) 8)	x60 x66 x72 x84	X X X X	X X X X				X X X X		
	SH/	APE		I		ED	GE		
	Recta (stand				Pa		sion humb	nail	
	Rou	Ind					idove erfall		
	Bo	at		Bevel 2" Under Bevel					
	Bow	End				ottom		fer	
	Burb	bank					ive erted		
	Bo Rot						esseo sed	d	
	01								

H-O-U-S-t-O-N *bench*



Rustic Rough-Sawn Wormy Maple Size: 14" x 72" | 2 Leaves



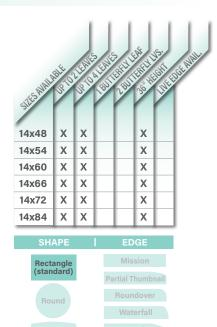
■ 1 3/4" rough sawn top with distressed edge

Expandable benches will have center leg

2 or more leaves will have leaf storage case

Available in rustic Rough-Sawn wormy maple

only Bench height 18" or 24" Shown in: FC42000 Almond / Rough-Sawn Wormy Maple / 14x72



Distressed

Burbank

H.O.U.S.t.O.N CABINET TABLE



- 1 3/4" Rough-Sawn rectangle top w/distressed edge
- Solid top grain is side-to-side
- Leaves 12" wide
- Wooden geared equalizer slides
- 36" high
- 2 1/2" skirt width skirt height 31 3/4"
- 42" and 48" wide x 60" or longer will self store 2 leaves with skirt
- 42" and 48" wide x 48" will not self store any leaves Available in rustic Rough-Sawn wormy maple only
- Suggested chair: Houston from FN Chairs Shown in: FC42000 Almond, 10 sheen /

Rough-Sawn Wormy Maple / 48x60

Shown In: (Top) D22N10202 Sand

Brown Maple I 36x54

42x48 Х Х Х Х Х 42x60 42x72 Х Х Х 48x48 Х Х 48x60 Х Х Х Х Х Х 48x72 Mission Rectangle (standard) **Bow End** Distressed

Х

Х

Х Х

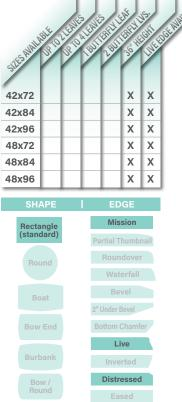
- Kimberly | TRESTLE
- 42" x 48" will not store any leaves ■ 1" Bow End Top with Partial Wooden geared equalizer slides Thumbnail Edge 30" High Solid top grain is side-to-side ■ 48" and 54" table has 24" between trestle ends 2 1/2" skirt - 26 1/2" from floor to Levelers in base bottom of skirt
- Leaves 12" wide
- 36" wide self stores 2 leaves (1 with skirts, 1 without)
- 42" wide self stores 2 leaves (w/skirts)
- 36x48 Х 36x54 Х 42x48 Х Х 42x54 Mission Rectangle Partial Thumbna Roundover Waterfall Bow End (standard) Round Suggested chair: Sherwood from FN Chairs (Base) FC50241 Charwood I

104

Lared O *trestle*

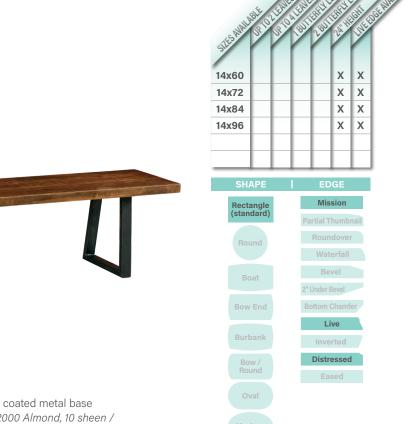


- 1 3/4" solid Rough-Sawn rectangle top with distressed edge
- Grain runs lengthwise
- 30" high; 36" high available
- Black powder coated metal base
 Suggested chair: Houston, Denver, Alana from FN Chairs
 Shown in: FC42000 Almond, 10 sheen / Rough-Sawn Wormy Maple / 42x84



from FN Chairs Shown in: FC42000 Almond, 10 she Rough-Sawn Wormy Ma

Lared Bench



1 3/4" Rough-Sawn top with distressed edge – solid top OR 1 1/2" live edge top
18" high – 24" high available Black powder coated metal base Shown in: FC42000 Almond, 10 sheen / Rough-Sawn Wormy Maple / 14x84



- 1" Rectangle Shape Top with Bottom Chamfer Edge
- Grain runs lengthwise

skirt and 2 without skirt 3rd leaf requires a center leg Non-geared wood slide

- 2 1/2" skirt 26 1/2" from floor to bottom of skirt
- ONLY AVAILABLE AS SOLID TOP
- 🛯 30" High
- 84" long table has 57 1/2" between legs at 20" off of floor - 72" long has 45 1/2" - 60" long has 33 1/2" - 54" has 27 1/2"

Suggested chair: Barrington from FN Chairs Shown In: Natural I 10 sheen / Rustic Walnut I 36x84

Manhattan LEG



					infr .	15.	
SIESHALL	BLE	LERIN		ERIT I	11111 350 H		SENIN
SHESHE	01	01	ľ	2.	30		
36x54	x	x			x		
36x60	Х	Х			X		
36x66	X	X			X		
36x72	Х	X	_		X		
42x54	X X	X		L	X X		
42x60 42x66	X	XX	-	-	X		
42x00 42x72	Â	Â	-	-	x	\square	
TEATE			<u> </u>	_			
SH	APE			ED	GE		
Becta	angle			Mis	sion		
	dard)		De	which T	humb	noil	
			Pa				
Rou	und			Roun	dove	r	
				Wat	erfall		
Be	at			Be	vel		
			2"				
Dave	End		P			0.7	
	End		D				
				Li	ive		
	bank			Inve	rted		
				Distr			
			- 5		sed		
Bo							
				Ed	300		
Rou				Ed	300		
Rou				Ed	364		

36&42x48

36&42x54

36&42x60

36&42x66

36&42x72

36&42x84 36&42x96

SHAPE

Rectangle (standard) Х

Х

Х

Х

X X

Х

Mission

Bottom Chamfer Live Inverted

Eased

106

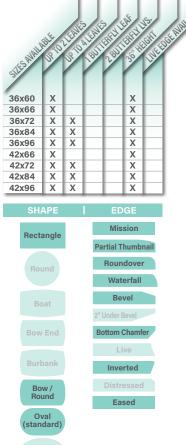
Milbrook LEG





- 1" Oval top with Mission edge
- 60", 66" & 72" Solid Top Grain is side-to-side
- 84" & 96" Solid Top Grain is Lengthwise
- Non-geared wood slide
- 3" skirt-26" from floor to bottom of skirt
- 36" and 42" wide self stores 2 leaves (1 with skirt, 1 w/o skirt)
- 60", 66" & 72" long cannot self store any leaves
- Leaves 12" wide
- Tables with 3 or more leaves will have a center leg
- 36"x60" has 24 1/2" between legs 36"x66" has 30 1/2" - 36"x72" has 36 1/2" - 36"x84" has 48 1/2" - 36"x96" has 60 1/2" - 42"x66" has 24" - 42"x72" has 30" - 42"x84" has 42" - 42"x96" has 54"
- 66" and 72" will only accommodate one chair between the legs per side

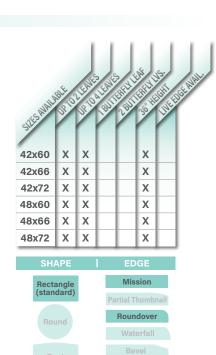
Suggested chair: Barlow & Bristow from FN Chairs Shown In: Sap Cherry / FC 48024 American Antique / 42x84



$M \cdot i \cdot S \cdot S \cdot i \cdot O \cdot N$



- 1" rectangle top with mission edge
- Solid top grain is side-to-side
- Tables with 3 or more leaves have 5th leg
- Non geared wood slides
- Skirt height 26 1/2"
- 42" and 48" wide self stores 4 leaves
- 2 with skirt and 2 without skirts Shown in: Charwood / Oak / 42x66



Eased

Burbank

Montana *trestle*



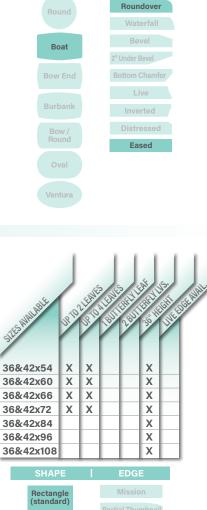
- I" rectangle top with mission edge
- Solid top grain is side-to-side
- Levelers in base
- Wooden geared equalizer slides
- Unable to self store with skirts
- 42" and 48" wide self store 4 leaves
- without skirts
- Skirt height 26 1/2"
- Shown in: Coffee / Distressed / Hand Planed / Rustic Cherry / 42x72





Hard Maple / 36x66





42x60

42x66 42x72

48x60

48x66

48x72

XX

Х

X X X

Х

Х

X X X

Rectangle (standard) х

х

хх

Х

Х

Х

Х

Х

Х

Х

Mission



and 1 without skirt

Mueller *trestle*



Size: 42" x 72" | 2 Leaves



- 1" rectangle top w/Mission edge
- Solid top grain is side-to-side
- Wooden geared equalizer slides
 2 1/2" skirt 26 1/2" from floor to bottom of skirt
- Leaves 12" wide

- 42" wide self stores up to 4 leaves (2 with skirt, 2 without)
- 48" wide self stores 4 leaves (without skirts)
 60" long cannot self store leaves (with skirts)
- Suggested QShip chair: Lodge from FN Chairs Shown In: Charwood / QSWO / 42x72





Brown Maple Size: 36" x 54" | 2 Leaves



- 1" bow end top w/partial thumbnail edge
- Solid top grain is side-to-side
- Levelers in base
- Wooden geared equalizer slides
- 36" wide self stores 2 leaves

(1 with skirt, 1 without)

- 42" wide self stores 2 leaves with skirts and 2 leaves without skirts
- 42" x 48"will not self store any leaves
- 2 1/2" skirt 26 1/2" from floor

Suggested chair: Lodge from FN Chairs Shown In: 36x54 / Earthtone / Brown Maple

	1			1	1	1
		NE		2	eht in	15.
SIESHMURIE	UPTO	LEAVE UP TO	ALEANT	EBHIN 2BUI	3511	
Silie	r	r		r	r	r
36x48	x				x	
36x54	Х				Х	
42x48	Х				Х	
42x54	Х				Х	
36&42x60	X	Х			Х	
36&42x66	Х	Х			Х	
36&42x72	X	X			X	
SHAF						
011/1	Έ			EDG	E	
			_	EDG Missie		
Rectan	gle		Parti		on mbna	il
	gle		Parti (s	Missio al Thu	on mbna ard)	il
Rectan	gle d		Parti (s Re	Missio al Thu standa	on mbna ard) over	i
Rectan	gle d		Parti (s Re	Missio al Thu standa oundo	on mbna ard) over fall	
Rectan	gle d		Parti (s Ro	Missio al Thu tanda oundo Water	on mbna ard) over fall	
Rectan	gle d		Parti (s Re) 2" Une	Missio al Thu tanda oundo Water Beve	on mbna ard) over fall I	
Rectan Round Boat Bow El	gle d		Parti (s Re) 2" Une	Missio al Thu itanda oundo Water Beve der Bev	on mbna ard) over fall I rel amfer	
Rectan Round Boat (standa	gle d nd nrn)		Parti (s Re 2" Uni Botte	Missio al Thu tanda oundo Water Beve der Bev	on mbna ard) over fall I rel amfer	

42x60

42x66 42x72

48x60

48x66

48x72

X X X

x x x x x

X X X

X X X X X

X X X X X

Rectangle (standard)

Boat

Bow End

Bow / Round

хх

x x x

Х

Х

Mission

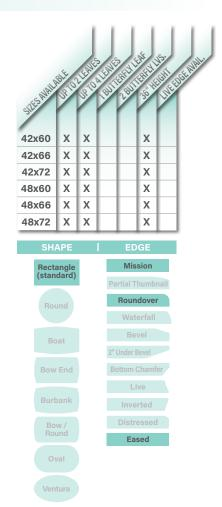
Partial Thumbna Roundover Waterfall

Eased



Saguaro Leg





- 11/4" rectangle top with 3" clipped corner and mission edge
- Solid top grain is side-to-side
- 42" and 48" wide self store only 2 leaves with skirt or 2 leaves without skirt
- Non-geared wood slide

- 25" skirt height in center
- 3 or more leaves require a 5th leg
- 1" square walnut inlays at top of legs

Suggested chair: Bennet from FN Chairs Shown in: Earthtone / Rustic Cherry / 42x72

WOODSIDE WOODWORKS LLC

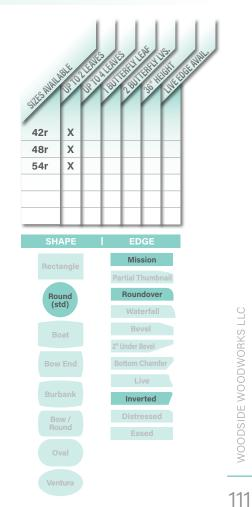
Seedonal pedestal NEW for 202 48r Х Х 54r 60r Х SHAPE Mission Partial Thumbn Roundover Round (std) Waterfall **Bow End** 1" round top with beveled edge Skirt height 26 1/2" Wooden geared equalizer slides Shown in: Rustic Hickory / Granola / 10 Sheen Does not self store / 54" round Levelers in base

Silverton pedestal



- 1" round top with 3/16" inverted edge
- Wooden geared equalizer slides
- Does not self store
- Levelers in base

Skirt height 26 1/2" Suggested chair: Silverton from FN Chairs Shown in: Dark Knight/ Brown Maple / 54r



U-V-a-I-d-e | PEDESTAL



42r

48r

54r

Х

Х

Х

Round (std)

Х

Х

Х

Mission

Partial Thumbnail

Roundover Waterfall

Inverted

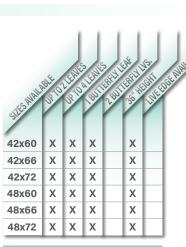
Eased



- 1" round top with bevel edge
- Wooden Geared equalizer slides
- Does not self store leaves
- Levelers in base
- 2 1/2" skirt-26 1/2" from floor to bottom of skirt
- Leaves 12" wide
- Suggested chair: Willow and Winnfield from FN Chairs Shown in: Sap Cherry/Smoke D22N10069 / 48" Round
- Venice *trestle*



- Skirt height 26 1/2"
- Suggested chair: Alana, Lahoma, Delphi from FN Chairs
- Shown in: Earthtone / Rustic Cherry / 42x72



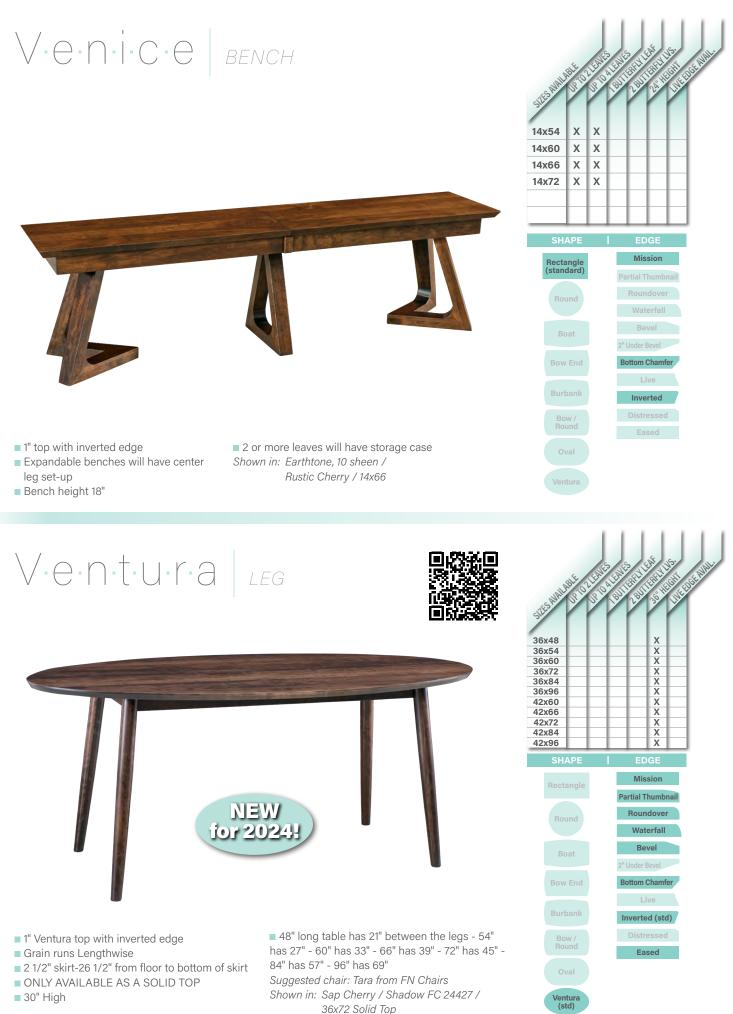


Leaves 12" wide

without skirts

■ 42" & 48" can self store up to 4 leaves

Unable to self store with regular skirts





- Does not self store
- Levelers in base
- Skirt height 26 1/2"

42" wide – self stores 1 leaf with skirt

48" wide – self stores 2 leaves with skirt

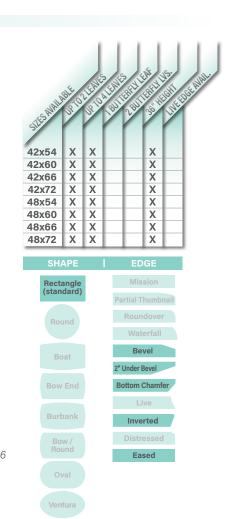
and 1 without skirt Non-geared wood slide Skirt height 26 1/2"

Shown in: (Top) Driftwood / Brown Maple (Base) Briar / Brown Maple / 54r

Weest Neewtoon



from FN Chairs Shown in: FC 15743 Briar / Hard Maple / 42x66



West Newton *trestle*



- 1" boat shaped top with beveled edge
- Solid top grain is side-to-side
- Levelers in base
- Base will not disassemble to ship
- Wooden geared equalizer slides
- 42" wide stores 4 leaves (2 leaves with skirts and 2 without skirts)
- 48" wide stores 4 leaves without skirts
- 42" x 60" stores 1 leaf with skirts and
- 1 leaf without skirts
- Skirt height 26 1/2"
- Suggested chair: Lahoma, Marque or Hawthorn from FN Chairs
- Shown in: (Top) Driftwood / Brown Maple
 - (Base) Briar / Brown Maple / 42x72
- West Newton Bench

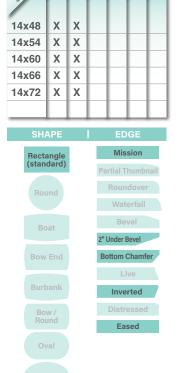


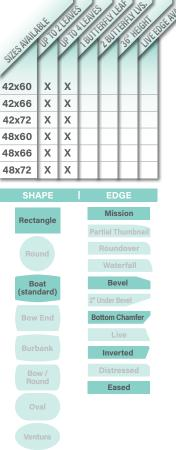
- 1" top with 2" underbevel edge
- Expandable benches will have center leg

Bench height 18"

■ 2 or more leaves will have storage case Shown in: Briar / Brown Maple / 14x48

VСП <u>345444448</u> <u>14x48</u> X <u>14x54</u> X <u>14x60</u> X





Wingate LEG





- I" Bow End with Bottom Waterfall Edge
- 4" radius corners
- Solid Top Grain is side-to-side
- 2 1/2" skirt-26 1/2" from floor to bottom of skirt
- 36" wide self stores 1 leaf with skirt and 1 without skirt
- 42" wide self stores 2 leaves with skirt and 2 without skirt
- Tables with 3 or more leaves will have a center leg

- Non geared wood slide
- 30" High
- 48" long table has 35" between the legs -54" has 41" - 60" has 47" - 66" has 53" -72" has 59"
- Suggested chair: Wingate from FN Shown in: Sap Cherry/Manchester FC 42633 / 10 Sheen / 42x66

SIESHALL	31.0	1									
ANALL STREET	S.	8	S.	280	30		٢.				
cill?											
3.											
36x48	X	X			X						
36x54	X	X			X						
36x60	X	X	-	-	Х						
36x66	X	X	-	-	X						
36x72	X	X			X						
42x48	X	X			Х						
42x54	X	X			X						
42x60	X	X			X						
42x66	X	X			X						
42x72	Х	Х			Х						
011											
SH/	APE			ED	GE						
				Mis	sion						
Recta	Rectangle										
			Partial Thumbnail								
			Roundover								
Rou	und										
			Bttm. Waterfall								
			(standard)								
	oat			Be	vel						
Bow	End		2" (Bevel						
(stand			В	ottom (Chamf	er					
Burk	hank			Li	ve						
				Inve	rted						
	w /										
				Distr		1					

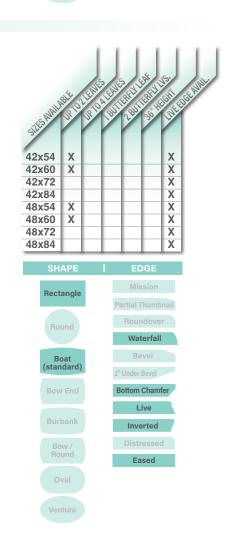
Xanterra pedestal



- 1" boat shaped top with waterfall edge
- Solid top grain is side-to-side
- Live edge top grain is lengthwise
- Wooden geared equalizer slides

Leaves 12" wide

- 42" and 48" wide will self store 2 leaves with skirt
- Skirt height 26 1/2"
- Suggested chair: Alana from FN Chairs
- Shown in: Briar / Brown Maple / 42x54



116

More Than a Simple Craft.

Here at Woodside Woodworks, we aim to create furniture with a unique purpose. We want each piece to function as more than just a table.

This furniture brings life to a room. Character is embedded into every woodgrain, beveled edge, and tapered leg. These collections embody what we believe:

"The allure of hardwood furniture will always stand the test of time."



